

Germinative characteristics of tamarillo seeds (Solanum betaceum Cav.) from red and orange fruits

Características germinativas das sementes de tamarilho (*Solanum betaceum* Cav.) provenientes de frutos vermelhos e laranjas

Madalena Salgado-Pirata

University of Coimbra, Centre for Functional Ecology, Department of Life Sciences, Calçada Martim de Freitas, 3000-456 Coimbra, Portugal (E-mail: pirata_nena@hotmail.com)

https://doi.org/10.19084/rca.20591 Received/recebido: 2020.07.16 Accepted/aceite: 2020.07.31

ABSTRACT

This study appears in the context of the application of germination tests to samples of red and orange tamarillo (*Solanum betaceum* Cav.) seeds, post-harvest of the ripe fruits, to serve as a comparison term to the viability tests of *ex situ* seeds conserved. Germination tests were carried out in Petri dishes with two treatments that were distinguished by the total absence of light and a photoperiod of 16 hours of light and 8 hours of darkness, in a total of six repetitions of ten seeds. The results showed the existence of differences in promotion of *Solanum betaceum* Cav. seeds germination. The germination conditions were decisive, being evident that there is sensitivity to light from the seeds of this plant species.

Keywords: Tree tomato, germination, light sensitivity.

RESUMO

Este estudo surge no contexto da aplicação de testes de germinação a amostras de sementes de tamarilhos (*Solanum betaceum* Cav.) vermelhos e laranjas, pós-colheita dos frutos maduros, para servirem como termo de comparação aos testes de viabilidade de sementes conservadas *ex situ*. Foram realizados testes de germinação em caixas de Petri com dois tratamentos que se distinguiam pela ausência total de luz e um fotoperíodo de 16 horas de luz e 8 horas de escuro, num total de seis repetições de dez sementes. Os resultados mostraram a existência de diferenças na promoção da germinação das sementes de *Solanum betaceum* Cav. As condições de germinação foram determinantes, sendo evidente que há sensibilidade à luz por parte das sementes desta espécie.

Palavras-chave: Tomate-de-árvore, germinação, sensibilidade à luz.

INTRODUCTION

Solanum betaceum Cav. is a species native to the Andean region of South America (Bohs, 1991; Prohens and Nuez, 2001), commonly called tama-rillo, tree tomato or "tomate de la paz" (Boris, 1927).

Tamarillo represents an alternative crop for agricultural diversification and it has aroused remarkable interest in New Zealand that is world's largest producer. The fruits present high nutricional values, with relatively high levels of proteins, vitamins, minerals (McCane and Widdowson, 1992) and components with important antioxidant, therapeutic and preventive properties (Kou et al., 2009; Villegas-Ruiz et al., 2012; Noor Atiqah et al., 2014). It has also good developing prospects in some Mediterranean countries (Prohens and Nuez, 2001; Acosta-Quezada et al., 2011). The plant's morphology being very homogeneous, but there is a considerable diversity of tamarillos that differ in color, shape and flavor. In the bibliography there are those who distinguish them as being different cultivars (Prohens and Nuez, 2001; Bakshi et al., 2016) and there are those who say they are different varieties (Boyes and Strübi, 1997; Pantoja et al., 2009; Vasco et al., 2009).

The determination of germinative characteristics of tamarillo seeds are essential to maximize its utility and provide relevant information about the viability of *ex situ* seeds conserved.

Optimum germination conditions for this species are not yet well known (Torres-González, 2019), and studies on biology of tamarillo seeds in Portugal are scarce.

However, it is known that germination in Solanaceae species is frequently light sensitive, there may be greater or lesser light dependence during seed germination (Torres-González, 2019). Also, it is known that water plays a fundamental role in the germination process by activating seed metabolism (Villela, 1998), and that temperature influences the intensity and speed of this process (Bewley and Black, 1994).

It is essential that stored seeds have the capacity to germinate and to be used whenever necessary (Cárdenas *et al.*, 2004), and that is why

it is important to carry out viability controls periodically (Draper *et al.*, 2004). Considering that, this study arises with the objective of analyzing the characteristics related to the germination of tamarillo seeds, as a complement to the study on the *ex situ* conservation seeds, for knowledge of the germinative characteristics of these fresh seeds that can serve as a comparison to future tests of conserved seeds viability.

MATERIAL AND METHODS

The fruits used in the study were harvested from the trees of the Botanical Garden of the Coimbra University, Portugal. Subsequently, the seed cleaning operations took place in the Plant Biotechnology Laboratory of the Department of Life Sciences - College of Sciences and Technology, University of Coimbra.

Were used red (from 5 trees desiganted R1, R2, R3, R4 and R5) and orange (designated O) ripe tamarillo fruits. The seeds were extracted from the tamarillos and properly cleaned to eliminate pulp remnants from the fruits. Then, samples of 20 orange tamarillo seeds and 100 red tamarillo seeds were constituted – 20 seeds of Ri accessions were placed to germinate.

The germination test occurred immediately after the seeds were removed from the fruits. It was carried out in Petri dishes with cotton and filter paper moistened with distilled water until saturation (Silva, 2012; Maciel *et al.*, 2018). The cotton and filter paper were rehydrated whenever necessary.

Two Petri dishes were prepared for each of the previous six samples of 20 seeds, and 10 seeds of the same fruit strain were placed in each dishe (2 x 10 of O; 2 x 10 of Ri). The seeds were set to germinated in a chamber at 25° C at total darkness or with a photoperiod of 16 hours of light and 8 hours of darkness (Torres-González, 2019), with a white light and 1520 µmol m⁻² s⁻¹ of intensity.

After 60 days, Petri dishes with seeds that had not yet germinated, were removed from the chambers with a controlled environment and placed in laboratory natural conditions, near by a window. Seed germination was defined by the radicle emergence (Villamil and Laborde, 2001; Silva, 2012).

The germinated seeds were subsequently removed from the Petri dishes, and those that remained were reorganized in space in order to standardize the physical conditions of germination (Silva, 2012).

The germinated and non-germinated seeds were counted, and the following were calculated:

i) Maximum Germination Rate = germinated seeds number = x100

(Bacchetta et al., 2008; Silva, 2012).

ii) Germination Speed - time required to obtain 50% of the seeds germination capacity (Côme, 1970; Silva, 2012), expressed in days.

iii) Germination Period Duration - time between the moment when 10% and 90% of maximum germination is reached (Baskin and Baskin, 2001; Silva, 2012), expressed in days.

iv) Total Germination Time - number of days required for all seeds to germinate.

For the red accessions tamarillo seeds was performed a statistical treatment of the results through the Tukey test, for a significance level of 0.05, using the *IBM SPSS Statistics 26* software.

For linear regressions established between some variables was also considering a significance level of 0.05, in the regression parameters analysis.

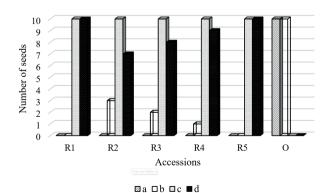
RESULTS AND DISCUSSION

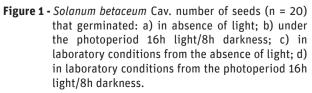
It was found that there were differences in the *Solanum betaceum* Cav. promotion of germination, as was also verified by Torres-González (2019). Germination varied among seed samples depending on the germination conditions to which they were submitted (photoperiod or abcense of light).

Shortly after sowing, the orange accessions seeds began to germinate, whether they were in the absence of light or those that were subjected to the photoperiod, but there was greater difficulty in red accessions tamarillo seeds to germinate. For the orange accessions tamarillo seeds, the Germination Speed (GS) was 16 days for those who were under photoperiod and 17 days for those who were in absence of light; and the Maximum Germination Rate (MGR) was 100% for both cases (Table 1). The Germination Period Duration (GPD) was 14 days for those who were under photoperiod and 56 days for those who were in the absence of light (Table 1). It took 69 and 27 days for all seeds that were in absence of light and under photoperiod, respectively, to germinate (Table 1). All of which germinated, effectively, in the absence of light or under photoperiod (environmental conditioning) (Figure 1), although it is notorious that germination was favored by the presence of light, also as found by Neto et al. (2015).

Table 1 - Expression of the results of seed germinationof Solanum betaceumcav. to the percentageof maximum germination rate (MGR), days ofgermination speed (GS), days of germination periodduration (GPD) and days of total germination time(TGT)

Acces- sions	Photoperiod/Lab. conditions				Absence of light/Lab. conditions			
	MGR	GS	GPD	TGT	MGR	GS	GPD	TGT
	(%)	(days)	(days)	(days)	(%)	(days)	(days)	(days)
R1	100	80	5	97	100	94	7	104
R2	100	73	56	76	100	87	6	107
R3	100	63	43	65	100	79	5	82
R4	100	74	51	88	100	88	6	98
R5	100	80	11	97	100	104	17	114
0	100	16	14	27	100	17	56	69





The red accessions tamarillo seeds were having little success in germination, and after 2 months to sowing, in a controlled environment, they were placed in natural and less conditioned environmental conditions, simply near by a window. In general, a maximum germination period is established (e.g. Maciel et al., 2018), after which, seeds that have not germinated are subjected to tests to assess their viability (e.g. tetrazolium stain test [Costa and Santos, 2009] or cut-tests [Silva, 2012]). This was not done, because the objective was to effectively study the germinative characteristics of these seeds, and to have some reference for this species, as their optimal germination conditions are not yet well known (Torres-González, 2019).

According to Acosta-Quezada *et al.* (2011), the red and orange tamarillos are the most distinct in morphological terms. Something that will be due to a genetic basis that determines it and possibly also has an influence on the germinative characteristics of these seeds. It would have been interesting to have more orange accessions seeds samples (and other accessions) to see if there is intraspecific variability among *Solanum betaceum* Cav. seeds germination.

There were also differences in germination between seed samples of the red accessions tamarillos. Something that was also observed by Andreoli and Khan (1999), and Godefroid *et al.* (2010), who state that consistent results were not always obtained within the same species, with varying individual germination results; and Neto *et al.* (2015) state that the tamarillo has germination unevenness when multiplied by seeds.

By observing Table 1, it can be seen that the Total Germination Time (TGT) was higher in the seeds that had initially been in absence of light, which is an indication that the seeds of the red tamarillos are sensitive to the presence of light to germinate (seeds dormancy breaking – Neto *et al.*, 2015; Maciel *et al.*, 2018; Torres-González, 2019). These results are in agreement with those presented in Figure 1, which show that no seeds of the red accessions germinated in the absence of light, and they are corroborated by Neto *et al.* (2015) who observed that the germination of tamarillo seeds tends to be favored by the presence of light.

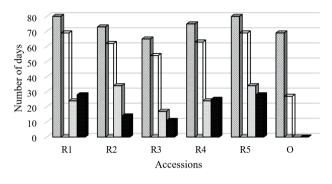
However, after being placed in laboratory conditions, the seeds that were initially in absence of light, on average, had a lower GPD compared to those that were under photoperiod. In particular, only R1 and R5 accessions opposed this trend with 2 and 6 days difference, respectively.

Also the GS was, on average, higher in the seeds that were initially under photoperiod (Table 1), that is, the number of days until 50% of the seeds germinated was lower in those that received light right from the beginning of the imbibition/ germination process, which again reinforces the idea that the presence of light is essential for the red strain tamarillo seeds germination. This behavior disagrees with the results presented by Maciel *et al.* (2018) who state that the germination speed of tamarillo seeds was similar in the presence and absence of light.

Nevertheless, these results are in line with those obtained by Neto *et al.* (2015), who found that seeds obtained from fresh fruits have a higher percentage of germination when exposed to light. These authors, also report that although there was a prevalence of germinative superiority in the seeds with presence of light, it was not possible to determine whether the tamarillo seeds are photoblastic positive, once in the absence of light there was also germination, as happened in the present study (for the orange accessions).

In statistical terms (data not showed – for the red accessions), GS and GPD are significantly higher in seeds that have undergone the photoperiod regime, compared to those that were initially in absence of light. However, there were no significant differences in TGT between these two regimes; neither in the number of days that the seeds in absence of light or under photoperiod, were in laboratory conditions until all germinated.

This means that germination conditions play a fundamental role in the germination of red tamarillo seeds, as regardless of GS and GPD, which represent the time required to obtain 50% of the germination capacity of the seeds and the time that mediates the moment in that 10% and 90% of maximum germination is reached, respectively, there are no significant differences in the number of days that the seeds were in laboratory conditions until all germinated (quantitatively represented by Figure 2). This statement is further supported by Figure 1, where the effect of environmental conditions (at least in relation to what was tested) on seed germination is notorious.



⊠a □b □c ∎d

Figure 2 - Solanum betaceum Cav. number of days that seeds were set up: a) in absence of light; b) under photoperiod 16h light/8h darkness; c) from absence of light have been in laboratory conditions until they all germinated; d) from photoperiod 16h light/8h darkness, have been in laboratory conditions until they all germinated.

According to Cochrane (2004), there is still an insufficient understanding of the complex dormancy mechanisms that prevent seed germination under standard laboratory conditions of humidity, temperature and light, which makes it difficult to evaluate the response of the seeds to germination conditions and also to long-term storage conditions.

Neto *et al.* (2015) and Torres-González (2019), claim that tamarillo seeds have physiological dormancy - which is that in which the presence of inhibitory factors or the absence of promoting factors, prevent germination from occurring (Baskin and Baskin, 2001) - which can be successfully broken by exposing the seeds to light.

In addition to the presence of light, Maciel *et al.* (2018) and Torres-González (2019), also mentions that the best temperature to promote the tamarillo seeds germination was an alternating temperature, to the detriment of a constant temperature. That said, it is believed that the germination of the red tamarillo seeds, in this study, will have been favored, not only by the presence of light (relative

to those in absence oh light), but also by the temperature change from 25°C (environmental conditioning) to an average temperature of 18.8°C in the laboratory.

The differences in the number of days that the seeds of the red accessions were in abcense of light or under photoperiod, are due to the fact that the tamarillos were harvested on different dates due to the degree of ripeness, having occurred between November 5 and 20 (2019).

Given that there were seeds germinated under photoperiod (red accessions), it was decided to establish a regression analysis between the number of days that seeds were under environmental conditioning or in laboratory conditions, and the number of seeds germinated in each situation. The results revealed the existence of a strong correlation $(R^2 = 0.82)$ and significant (p = 0.04), between the number of days that the seeds were under laboratory conditions and the number of germinated seeds. However, between the number of days under photoperiod and the number of seeds that germinated under these conditions, there was only a moderate $(R^2 = 0.52)$ and non-significant (p = 0.17) correlation. For the latter situation (under photoperiod), the slope of the regression line was negative, thus indicating that the germinative capacity of the seeds will be reduced the longer they remain under less favorable conditions for germination.

These results confirm, once again, what was said before regarding the environmental influence on the germination of red accessions tamarillo seeds. Therefore, germination requirements can differ significantly between accessions (Andreoli and Khan, 1999; Godefroid et al., 2010; Neto et al., 2015), and the reasons for differences in germination capacity within the same species are varied, and may include a genetic basis (Walters et al., 2005), differences in sensitivity to environmental conditions and dormancy degree (Baskin and Baskin, 2001). And as verified by Godefroid et al. (2010), that the use of the same protocol produced robust results, while different protocols provided very different germination and viability percentages, the change in the methodology used in this test in relation to environmental characteristics, had different effects on the germination of the red strain seeds.

Thus, it is necessary to try to exploit to the maximum the critical factors that affect the seed germination and to try to establish a standard by which to evaluate their quality/viability. This standard, which should correspond to germination tests under ideal conditions (Godefroid *et al.*, 2010).

CONCLUSIONS

Considering the results obtained, it is concluded that: i) there are differences in the promotion of germination in *Solanum betaceum* Cav.; ii) the germination conditions play a fundamental role in the tamarillo seeds germination; iii) germination of tamarillo seeds, tends to be favored by the presence of light.

It also highlighted, the importance of carrying out germination tests on fresh seeds/post-harvest, in order to know the germinative characteristics of the seeds and to have a comparison term for future tests of conserved seeds viability.

In the future, this study would be worthy of a broader research to better understand the tamarillo seeds biology and contribute to the establishment of specific and accessions analysis protocols.

ACKNOWLEDGEMENTS

This work is part of the project BP4PP - Tamarillo breeding: better plants for better products - POCI-01-0145-FEDER-032265.

Project co-financed by the Foundation for Science and Technology (FCT) and the European Regional Development Fund (FEDER), through Portugal 2020 - Operational Program Competitiveness and Internationalization (POCI).

REFERENCES

- Acosta-Quezada, P.G.; Martínez-Laborde, J.B. & Prohens, J. (2011) Variation among tree tomato (Solanum betaceum Cav.) accessions from different cultivar groups: implications for conservation of genetic resources and breeding. Genetic Resources and Crop Evolution, vol. 58, p. 943-960. https://doi.org/10.1007/s10722-010-9634-9
- Andreoli, C. & Khan, A.A. (1999) Matriconditioning Integrated with Giberellic Acid to Hasten Seed Germination and Improve Stand Establishment of Pepper and Tomato. *Pesquisa Agropecuária Brasileira*, vol. 34, n. 10, p. 1953-1958. http://dx.doi.org/10.1590/S0100-204X1999001000023
- Bacchetta, G.; Ballesteros, D.; Belletti, P.; Brullo, S.; Bueno, A.; Cagelli, L.; Castillo, M.; Carasso, V.; Carrió, E.; Casas, J.; Castells, J.; Cervelli, C.; Draper, D.; Baeza, M.; Fenu, G.; Gómez-Campo C.; Gorian, F.; Grillo, O.; Güemes, J.; Jiménez-Alfaro, B.; Marques, I.; Mattana, E.; Mulè, P.; Nepi, M.; Pacini, E.; Pavone, P.; Piotto, B.; Pontecorvo, C.; Prada, A.; Martínez, F.; Venora, G.; Vietto, L. & Virevaire, M. (2008) *Conservación ex situ y diversidad vegetal*. Oviedo, La Caixa.
- Bakshi, P.; Kour, G. & Ahmed, R. (2016) Tamarillo (*Cyphomandra betacea*). In: Underutilized Fruit Crops: Importance and Cultivation. p. 1271-1294.
- Baskin, C. & Baskin, J. (2001) Seeds: Ecology, biogeography, and evolution of dormancy and germination. San Diego, CA, Academic Press.
- Bewley, D.D. & Black, M. (1994) Seeds: Physiology of Development and Germination. New York, Plenum Press, 445 p. https://doi.org/10.1007/978-1-4899-1002-8
- Bohs, L. (1991) Crossing studies in *Cyphomandra* (Solanaceae) and their systematic and evolutionary significance. *American Journal of Botany*, vol. 78, n. 12, p. 1683-1693. https://doi.org/10.1002/j.1537-2197.1991.tb14532.x
- Boris, D. (1927) Les Plantes Alimentaires chez tous les peoples et à travers les âges. *In:* Lechevalier, P. (Ed.) *Phanérogames légumières*. vol. I, Paris, 365-366 pp.
- Boyes, S. & Strübi, P. (1997) Organic acid and sugar composition of three New Zealand grown tamarillo varieties (*Solanum betaceum* (Cav.)). *New Zealand Journal of Crop and Horticultural Science*, vol. 25, n. 1, p. 79-83. https://doi.org/10.1080/01140671.1997.9513990
- Cárdenas, W.; Zuluaga, M.L. & Lobo, M. (2004) Latencia en semillas de lulo (*Solanum quitoense* Lam.) y tomate de árbol (*Cyphomandra betacea (Solanum betaceum*) Cav. Sendt) como aspecto básico para la conservation y el monitoreo de viabilidade de las coleciones. *PGR Newsletter, FAO-Bioversity*, vol. 139, p. 31-41.

- Cochrane, A. (2004) Western Australia's ex situ program for threatened species: a model integrated strategy for conservation. *In:* Guerrant, E.O.; Havens, K. & Maunder, M. (Eds.) *Ex situ plant conservation: supporting species survival in the wild*. Island Press, Washington, 40-66 p.
- Côme, D. (1970) Les obstacles à la germination. Paris, Masson &CIE.
- Costa, C.J. & Santos, C.P. (2009) Teste de tetrazólio em sementes de leucena. *Revista Brasileira de Sementes*, vol. 32, n. 2, p. 66-72. http://dx.doi.org/10.1590/S0101-31222010000200008
- Draper, D.; Marques, I.; Grael, A.R.; Costa, F. & Martins-Loução, M.A. (2004) *Conservação de Recursos Genéticos O Banco de Sementes "António Luís Belo Correia"*. Jardim Botânico Museu Nacional de Historia Natural, Lisboa.
- Godefroid, S.; Vyver, A.V. & Vanderborght T. (2010) Germination capacity and viability of threatened species collections in seed banks. *Biodiversity and Conservation*, vol. 19, p. 1365-1385. https://doi.org/10.1007/s10531-009-9767-3
- Kou, M.C.; Yen, J-H.; Hong, J.T.; Wang, C.L.; Lin, C.W. & Wu, M.J. (2009) Cyphomandra betacea Sendt. phenolics protect LDL from oxidation and PC12 cells from oxidative stress. LWT – Food Science and Technology, vol. 42, n. 2, p. 458-463. https://doi.org/10.1016/j.lwt.2008.09.010
- Maciel, K.S.; Lima, P.A.M.; Madalon, F.Z.; Moraes, S.P.C.B.; Cabanez, P.A.; Favaris, N.A.B.; Freitas, A.R.; Carvajal, N.V.; Alexandre, R.S. & Lopes, J.C. (2018) - Characterization of Fruits in Contrasting Environments and Germination of Tamarillo Seeds in Different Temperatures. *American Journal of Plant Sciences*, vol. 9, p. 23-33. https://doi.org/10.4236/ajps.2018.91003
- McCane, J. & Widdowson, D.A. (1992) Fruit and Nut. *In: Suppl. to the composition of foods*. 5th edn. London, Holland, Unwin and Buss. 74-87 p.
- Neto, C.K.; Fabiane, K.C.; Radaelli, J.C.; Júnior, A.W. & Moura, G.C. (2015) Métodos para superação de dormência em sementes de tomateiro arbóreo (*Solanum betaceum*). *Pesquisa Agropecuária Tropical*, vol. 45, n. 4, p. 420-425. https://doi.org/10.1590/1983-40632015v4537332
- Noor Atiqah, A.A.K.; Maisarah, A.M. & Asmah, R. (2014) Comparison of antioxidant properties of tamarillo (*Cyphomandra betacea*), cherry tomato (*Solanum lycopersicum* var. *cerasiforme*) and tomato (*Lycopersicon esculentum*). *International Food Research Journal*, vol. 21, n. 6, p. 2355-2362.
- Pantoja, L.; Pinto, N.; Lopes, C.; Gandra, R. & Santos, A. (2009) Caracterização física e físico-química de frutos de duas variedades de tamarilho oriundas do norte de Minas Gerais. *Revista Brasileira de Fruticultura*, vol. 31, n. 3, p. 916-919. https://doi.org/10.1590/S0100-29452009000300041
- Prohens, J. & Nuez, F. (2001) The Tamarillo (*Cyphomandra betacea*): A Review of a Promising Small Fruit Crop. *Small Fruits Review*, vol. 1, n. 2, p. 43-68. https://doi.org/10.1300/J301v01n02_06
- Silva, C.A.M. (2012) Optimização dos testes de germinação para monitorização das colecções de plantas autóctones conservadas em bancos de sementes. Dissertação para obtenção do grau de Mestre em Engenharia Agronómica. Instituto Superior de Agronomia – Universidade Técnica de Lisboa, Lisboa. 100 p.
- Torres-González, A.M. (2019) Seed dormancy and germination of tree tomato (*Solanum betaceum* Cav.) and lulo (*Solanum quitoense* Lam.). *Revista Colombiana de Ciências Hortícolas*, vol. 13, n. 3, p. 336-347. https://doi. org/10.17584/rcch.2019v13i3.10130
- Vasco, C.; Avila, J.; Ruales, J.; Svanberg, U. & Kamal-Eldin, A. (2009) Physical and chemical characteristics of golden-yellow and purple-red varieties of tamarillo fruit (*Solanum betaceum* Cav.). *International Journal* of Food Sciences and Nutrition, vol. 60, n.sp. 7, p. 278-288. https://doi.org/10.1080/09637480903099618
- Villamil, J. & Laborde, J. (2001) *Banco de semillas*. Hojas Divulgadoras nº2109. Madrid, Ministério de Agricultura, Pesca y Alimentación.
- Villegas-Ruiz; X., Harris, G.K.; Bárcenas-Pozos, M.E. & Jordan, C. (2012) Antioxidant and anti-inflammatory properties of tamarillo fruit (*Cyphomandra betacea* Sendt.) extracts on LPS-activated RAW 264.7 macrophages. *The FASEB Journal*, vol. 26, p. 823-824.
- Villela, F.A. (1998) Water relations in seed biology. *Scientia Agricola*, vol. 55, n.sp., p. 98-101. http://dx.doi. org/10.1590/S0103-90161998000500018
- Walters, C.; Wheeler, L.M. & Grotenhuis, J.M. (2005) Longevity of seeds stored in a genebank: species characteristics. *Seed Science Research*, vol. 15, p. 1-20.